AUGER BIT POST HOLE DIGGER

A6PHD, A9PHD, A12PHD 123206, 123204, 123205

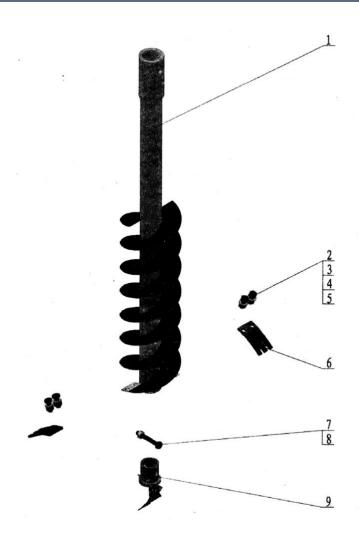






Operator's Manual

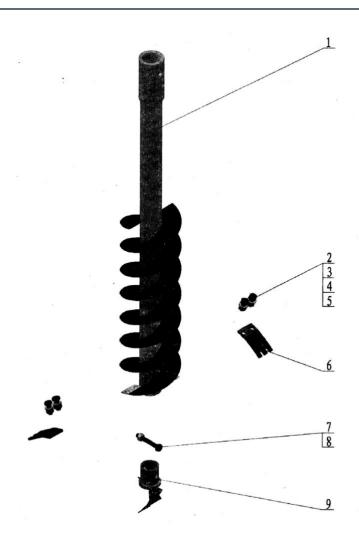
Read the Operator's Manual entirely. When you see thissymbol, the subsequent instructions and warnings are serious follow without exception. Your life and the lives of others depend on it!



KEY	PART NUMBER	DESCRIPTION	QTY
1	P123206 - 1	AUGER COMPLETE	1
2	P123206 - 2	BOLT M12X30	4
3	P123206 - 3	FLAT WASHER M12	4
4	P123206 - 4	SPRING WASHER	4
5	P123206 - 5	NUT M12	4
6	P123206 - 6	AUGER TEETH	2
7	P123206 - 7	BOLT M12X90	1
8	P123206 - 8	LOCK BUT M12	1
9	P123206 - 9	AUGER POINT	1

ASSEMBLY INSTRUCTIONS


AUGER COMES FULLY ASSEMBLED



KEY	PART NUMBER	DESCRIPTION	QTY
1	P123204 - 1	AUGER COMPLETE	1
2	P123204 - 2	BOLT M12X30	4
3	P123204 - 3	FLAT WASHER M12	4
4	P123204 - 4	SPRING WASHER	4
5	P123204 - 5	NUT M12	4
6	P123204 - 6	AUGER TEETH	2
7	P123204 - 7	BOLT M12X90	1
8	P123204 - 8	LOCK BUT M12	1
9	P123204 - 9	AUGER POINT	1

ASSEMBLY INSTRUCTIONS

AUGER COMES FULLY ASSEMBLED



KEY	PART NUMBER	DESCRIPTION	QTY
1	P123205 - 1	AUGER COMPLETE	1
2	P123205 - 2	BOLT M12X30	4
3	P123205 - 3	FLAT WASHER M12	4
4	P123205 - 4	SPRING WASHER	4
5	P123205 - 5	NUT M12	4
6	P123205 - 6	AUGER TEETH	2
7	P123205 - 7	BOLT M12X90	1
8	P123205 - 8	LOCK BUT M12	1
9	P123205 - 9	AUGER POINT	1

ASSEMBLY INSTRUCTIONS

AUGER COMES FULLY ASSEMBLED

ACKNOWLEDGEMENT OF RISK AND RELEASE OF LIABILITY

The use of any equipment, including this one, involves the potential risk of injury. Apart from any warranty claim that might be presented for a claimed defect in material or workmanship of the product, you accept and assume full responsibility for any and all injuries, damages (both economic and non-economic), and losses of any type, which may occur, and you fully and forever release and discharge Titan, its insurers, employees, officers, directors, associates, and agents from any and all claims, demands, damages, rights of action, or causes of action, present or future, whether the same be known or unknown, anticipated, or unanticipated, resulting from or arising out of the use of said equipment.

This equipment must be used with care by capable and competent individuals under supervision, if necessary.

WARNING



Do not overfill! Mower should be level when checking oil in gear box.



some activities might be able to cause electric shock



Sharp objects may be involved. Use protective cover during maintenance.

TITAN LIMITED WARRANTY: TERMS, EXCLUSIONS AND LIMITATIONS OF REMEDIES

This product comes with a one (1) year limited warranty that can be found at www.palletforks.com/warranty.html. Please review the same for all details regarding the Titan Limited Warranty.

THE TITAN LIMITED WARRANTY FOUND AT www.palletforks.com/warranty.html IS EXCLUSIVE AND IS IN LIEU OF ALL OTHER WARRANTIES, EXPRESS OR IMPLIED, INCLUDING ANY IMPLIED WARRANTY OF MERCHANTABILITY AND/OR FITNESS FOR A PARTICULAR PURPOSE, EACH OF WHICH IS HEREBY DISCLAIMED.



NEED HELP? CONTACT US FIRST.

1-800-605-7595

info@palletworks.com www.palletforks.com

© 2021 Titan Brands